
SECRETARY-TREASURER'S REPORT

2016-2020





Dear Sisters and Brothers,

Welcome to SEIU's 27th International Convention. I am excited to be joining together with you all at our on-line Convention. I know the spirit of unity and commitment to justice that has sustained SEIU for 100 years remains as strong as ever, and will get us through these unprecedented times.

My highest priority as your Secretary-Treasurer has been to safeguard our union's assets and ensure we have the resources necessary to fight for economic and racial justice and build the just society we envision. I am pleased to report that, despite attacks during the past four years aimed at undermining our union and all worker organizations, and thanks to careful financial planning by our leadership, SEIU is in a strong financial position.

Included in this report is a summary of SEIU's audited financial statements for 2016 through 2019. Our independent auditors consistently attest that SEIU reports its finances accurately and in accordance with the most rigorous accounting practices. SEIU's Board of Auditors, established by the SEIU Constitution and Bylaws, also review the International Union's finances, and their report affirming that SEIU's books are in order is included as well. Finally, we provide detailed membership figures by local and a recap of changes to local charters.

Our union's strength is the outcome of 100 years of hard work and commitment by SEIU members, including you – thank you. I look forward to working side-by-side with you as we take on the challenges ahead.

In unity,

Gerald Hudson

International Secretary-Treasurer

Seralal Huchm

Overview of 2016-2020

Over the past four years, across the United States, Canada, and Puerto Rico, the threats to our union have intensified. Anti-union politicians have won office at the local, state, provincial, and federal levels, and have aggressively pursued agendas aimed at weakening workers' voices by undermining the right to form unions and collectively bargain. Anti-worker judges, including a majority of the US Supreme Court, have issued decisions that make it harder for members to sustain their unions, undoing long-established precedents in favor of ideology. And employers have stepped up their efforts to rig the rules ever more in favor of corporations and against workers.

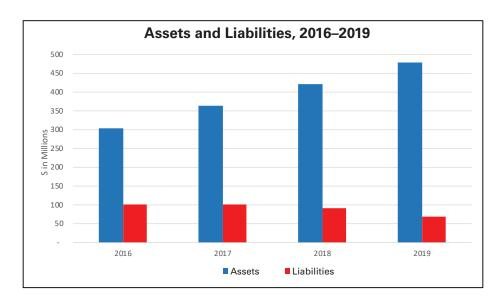
Fortunately, SEIU's leadership anticipated these threats, and took decisive action that has allowed us to weather the storm. After the 2016 election, SEIU's Officers, with the support of the International Executive Board, began a major reorganization of the International Union's operations. While certain functions were curtailed, new programs – including the Racial Justice Center, the Together We Rise program and the union's Innovation and Learning Center – were established to help SEIU members and locals meet the challenges of the 21st century. The result has been the creation of a more sustainable, effective and efficient International Union, and the achievement of significant cost savings.

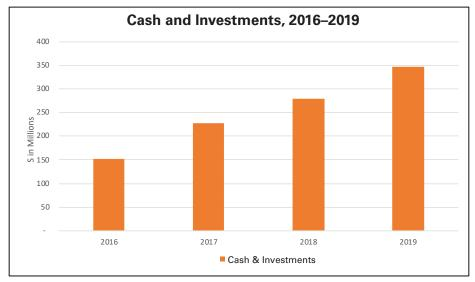
At the same time, SEIU leaders have implemented an approach to budgeting that looks out to the horizon in planning for the impact of current and future threats. This approach is guided by four key principles: first, that budgets should be informed both by the current environment we face and by what we think the future holds; second, that the union's resources should be devoted to our fight for economic and racial justice and specifically the core priorities adopted at the SEIU Convention; third, that any new dollars we save as a result of sound planning should also be put toward this priority work; and fourth, that the Union should remain nimble to take advantage of opportunities that arise and deal with unforeseen challenges.

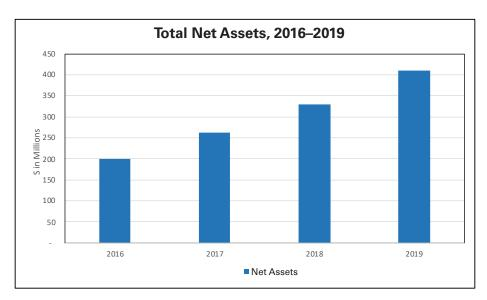
The outcome of this sound financial planning has been that, despite attacks that have impacted our membership growth, SEIU nevertheless saw increases in its net assets in each of the past four years - ensuring we have the resource flexibility to carry out our fight for racial and economic justice now and in the future.

Going forward, we will continue to exercise the utmost care and prudence in our stewardship of the union's resources, guided as always by the highest ethical standards and our shared vision of a just society.

Please review the financial statements and charts that follow to better understand how, together, SEIU leaders have put our union in excellent financial position to serve all of our members and working people in the years to come.







SERVICE EMPLOYEES INTERNATIONAL UNION, CTW, CLC CONSOLIDATED STATEMENT OF FINANCIAL POSITION

For the Period Ending: December 31, 2019, 2018, 2017 and 2016

	2016	2017	2018	2019
ASSETS				
Cash and Cash Equivalents	63,506,049	115,905,953	164,135,818	192,290,415
Investments	105,724,895	110,889,411	114,910,341	155,074,399
Per Capita tax recievable	27,976,601	32,996,209	31,440,943	28,932,258
Loans recievable	13,506,864	13,615,189	19,887,400	16,652,137
Accounts Recievable	3,460,647	3,231,102	4,040,118	4,616,073
Contributions recievable	48,540	55,904	876,515	0
Interest and Dividends recievable	490,071	572,051	817,779	836,564
Dues from broker for securities sold	551,193	802,851	790,623	0
Deffered rental income	2,750,508	3,625,482	3,803,094	3,643,637
Deferred leasing costs- net	1,895,511	1,885,603	1,641,717	1,392,473
Prepaid expenses and deposits	2,319,072	779,450	2,219,908	1,363,801
Property, equipment and improvements-net	80,974,293	79,500,204	77,326,025	74,603,086
Total Assets	303,204,244	363,859,409	421,890,281	479,404,843
Accounts Payable	20,632,795	25,258,924	19,438,748	25,555,394
LIABILITIES				
·				25,555,394
Accrued Salaries and vacation	4,250,306	3,859,701	3,816,074	4,135,989
Due to broker for securities purchases	799,844	797,372	1,001,609	256,737
Deferred rent	84,206	16,237	121,567	0
Escrow liability	0	0	222,082	0
Note payable	63,707,726	60,983,605	58,094,343	39,115,124
Interest rate swap liability	13,428,419	11,477,960	9,078,476	0
Total Liabilities	102,903,296	102,393,799	91,772,899	69,063,244
NET ASSETS				
	407 705 000	050 074 040	000 000 040	000 74 4 400
Unrestricted	197,785,836	253,071,048	322,386,342	383,714,108
Temporarily restricted Total Not Accepts	2,515,112	8,394,562 261,465,610	7,731,040	26,627,491
Total Net Assets	200,300,948	261,465,610	330,117,382	410,341,599

SERVICE EMPLOYEES INTERNATIONAL UNION, CTW, CLC CONSOLIDATED STATEMENT OF FINANCIAL POSITION

For the Period Ending: December 31, 2019, 2018, 2017 and 2016

		2016	2017	2018	2019
REVENUES					
	Per capita tax-net	257,333,557	248,078,653	236,937,905	234,342,585
	Contributions	45,392,121	29,183,285	33,872,681	36,353,407
	Interest and dividends	3,145,181	3,518,929	5,529,692	6,846,103
	Rental income	4,914,721	4,388,361	4,240,016	4,071,780
	Settlement income	2,208,611	1,409,400	955,875	30,254
	Other income	17,537,820	22,598,696	13,794,650	6,841,065
	Net appreciation (depreciation) on investments	1,992,222	2,198,900	(4,379,619)	11,243,537
	Gain on interest swap agreements	2,373,696	1,950,459	2,399,484	(360,524)
	Total Revenue	334,897,929	313,326,683	293,350,684	299,368,207
EXPENSES					
	Employment costs				
	Salaries	55,398,896	50,986,718	43,631,797	45,656,325
	Benefits	24,962,961	23,574,831	19,628,564	20,435,797
	Travel and reimbursed expenses	13,629,579	9,903,271	8,071,096	8,273,457
	Total Employment costs	93,991,436	84,464,820	71,331,457	74,365,579
	Administrative expenses				
	Professional fees	56,155,335	31,492,847	21,816,758	24,544,597
	Non-employee generated expenses	7,771,172	6,327,827	8,716,971	3,607,458
	Finance and other admin	10,961,560	11,740,783	3,761,271	8,656,896
	Rent, utilities, and building maintence	3,596,820	3,725,933	3,723,832	4,543,475
	Computer related expenses	649,123	309,272	381,844	453,574
	Printing	407,500	183,808	164,672	164,322
	Postage	365,819	134,697	130,658	154,108
	Telephone services and supplies	618,082	390,623	296,585	176,737
	Total administrative expenses	80,525,411	54,305,790	38,992,591	42,301,167

SERVICE EMPLOYEES INTERNATIONAL UNION, CTW, CLC CONSOLIDATED STATEMENT OF FINANCIAL POSITION

For the Period Ending: December 31, 2019, 2018, 2017 and 2016

	2016	2017	2018	2019
Other Expenses				
Subsidies, payments, and withdrawals	52,886,679	47,055,411	52,096,920	43,520,590
Political program expense	16,448,566	27,508,805	19,443,713	22,050,937
Contributions	21,273,890	10,824,838	22,764,286	16,504,351
Communications and media	21,847,971	8,222,493	8,807,510	4,185,333
Convention, conference and meeting	16,196,600	4,509,684	2,798,640	6,137,877
Affiliation payments	6,334,912	6,324,052	5,503,795	5,712,641
Depreciation and amortization	2,544,964	2,605,647	2,684,156	2,815,602
Other union expenses (income)	(365,139)	140,481	275,844	182,916
Early retirement offer	0	6,200,000	0	1,366,997
Total Other Expenses	137,168,443	113,391,411	114,374,864	102,477,244
TOTAL EXPENSES	311,685,290	252,162,021	224,698,912	219,143,990
CHANGE IN NET ASSETS	23,212,639	61,164,662	68,651,772	80,224,217
NET ASSETS AT BEGINNING OF YEAR	177,088,309	200,300,948	261,465,610	330,117,382
NET ASSETS AT END OF YEAR	200,300,948	261,465,610	330,117,382	410,341,599

Report of the Service Employees International Union Board of Auditors April 13, 2020

The Board of Auditors of the Service Employees International Union (SEIU) met via videoconference on Monday, April 13, 2020 at 3:30pm Eastern Daylight Savings time, joined by the union's independent auditors, WithumSmith+Brown, to review SEIU's financial statements for the year ending December 31, 2019.

We, the undersigned members of the SEIU Board of Auditors, herewith certify that we have reviewed and unanimously accept the report provided by the independent auditors and have found SEIU's consolidated Audited Financial Statements to be in order. We acknowledge that the auditors have submitted an unmodified opinion, indicating that SEIU's financial statements give a true and fair view of the organization's financial health, in accordance with generally accepted accounting principles.

Respectfully submitted,

Cliff Cohn

Tricia Schroeder

Faith Culhreath

Milly Silva

Laura Garza, Chair

Denise Solis

Local No.	Local Union Name	Division 1	Division 2	Membership
L00001	SEIU Local 1	Property		40,980
L000010N	SEIU Local 1.ca	Canada		53,900
L000020N	SEIU Local 2.ca	Canada		15,451
L00003F0	SEIU Local 3 F&O	Property		857
L00006	SEIU Local 6	Property		6,653
L00008F0	SEIU F&O Local 8	Property		147
L00010MD	Doctor's Council, SEIU	Health		3,055
L00015	SEIU Local 15	Public		530
L00016	SEIU Local 16	Property		13
L00021	SEIU Local 21	Public		35
L00021LA	SEIU Local 21LA	Public		954
L00026	SEIU Local 26	Property		6,071
L00032BJ	SEIU Local 32BJ	Property		151,349
L00034 Z	SEIU Local 34Z	Property		51
L00049	SEIU Local 49	Health	Property	11,108
L00051	SEIU Local 51	Property		29
L00073	SEIU Local 73	Public		24,047
L00087	SEIU Local 87	Property		3,640
L00098	SEIU Local 98	Public		183
L00099	SEIU Local 99	Public		25,570
L00101	SEIU Local 101	Property		10
L00105	SEIU Local 105	Health	Property	7,051
L00113	SEIU Healthcare Minnesota	Health		17,304
L00116	SEIU Local 116	Public		207
L00121RN	SEIU Local 121RN	Health		7,734
L00138	SEIU Local 138	Public		61
L00152	SEIU Local 152	Property		87
L00168	SEIU Local 168	Public		8
L00175	SEIU Local 175	Property		500
L00176	SEIU Local 176	Property		553
L00177	SEIU Local 177	Property		711
L00188	SEIU Local 188	Property		559
L00192B	SEIU Local 192B	Public		45
L00199	SEIU Local 199	Health	Public	585

Local No.	Local Union Name	Division 1	Division 2	Membership
L00200F0	SEIU Local 200 F&O	Property		95
L00200U	SEIU Local 200United	Public	Healthcare	10,317
L00205T	SEIU Local 205T	Public		3,275
L00211	SEIU Local 211	Property		129
L00221	SEIU Local 221	Public		6,427
L00226	SEIU Local 226	Public		909
L00228	SEIU Local 228	Public		14
L00246	SEIU Local 246	Public		1,506
L00252	SEIU Local 252	Property		1,028
L00263	SEIU Local 263	Public		96
L00265	SEIU Local 265	Property		246
L00280	SEIU Local 280	Property		874
L00284	SEIU Local 284	Public		6,420
L00298	SEIU Local 298	Canada		18,128
L00300	SEIU Local 300	Public		956
L00316	SEIU Local 316	Public		195
L00334	SEIU Local 334	Property		154
L00400PG	SEIU Local 400PG	Public		956
L00401	SEIU Local 401	Public		217
L00444	SEIU Local 444	Public		1,207
L00500	SEIU Local 500	Public		8,391
L00503	SEIU Local 503	Public		41,251
L00506	SEIU Local 506	Public		840
L00509	SEIU Local 509	Public		16,741
L00511	SEIU Local 511	Public		3,409
L00512	SEIU Virginia 512	Health	Public	2,315
L00513	SEIU Local 513	Public		408
L00517M	SEIU Local 517M	Public		4,671
L00521	SEIU Local 521	Public		32,775
L00526M	SEIU Local 526M (MI Corrections Organization)	Public		5,472
L00541	SEIU Local 541	Property		452
L00553	SEIU Local 553	Property		21
L00560	SEIU Local 560	Property		503
L00563	SEIU Local 563	Public		124

Local No.	Local Union Name	Division 1	Division 2	Membership
L00572	SEIU Local 572	Public		40
L00580	SEIU Local 580	Public		763
L00592	SEIU Local 592	Canada		515
L00598	SEIU Local 598	Public		1,494
L00612	SEIU Local 612	Property		299
L00620	SEIU Local 620	Public		2,432
L00621	SEIU Local 621	Public		209
L00668	SEIU Local 668	Public		15,434
L00704	SEIU Local 704	Public		343
L00721	SEIU Local 721	Public		82,644
L00722	SEIU Local 722	Health		2,700
L00775	SEIU Local 775	Health		42,020
L00777F0	SEIU Local 777 F&O	Property		80
L00800	UES Section 800	Canada		18,983
L00888	SEIU Local 888	Public		7,634
L00925	SEIU Local 925	Public		12,736
L01000	SEIU Local 1000	Public		56,275
L01021	SEIU Local 1021	Public		47,653
L01107	SEIU Nevada, Local 1107	Health	Public	8,411
L01199NE	SEIU Healthcare 1199NE	Health	Public	25,501
L01199NW	SEIU Healthcare 1199NW	Health		23,296
L01199NY	SEIU 1199 United Healthcare Workers East	Health		234,536
L01199P	SEIU Healthcare Pennsylvania	Health		21,522
L01199UG	SEIU 1199 Union General de Trabajadores	Health		10,193
L01199W0	SEIU District 1199 WV/KY/OH	Health	Public	21,814
L01876	SEIU Local 1876 (CO WINS)	Public		1,794
L01948	SEIU Local 1948 (Public School Employees of WA)	Public		27,388
L01957	Committee of Interns and Residents, SEIU	Health		11,859
L01973	SEIU Local 1973 (Congress of CT Community Colleges)	Public		1,356
L01983	SEIU Local 1983 (CA Faculty Association)	Public		14,744
L01984	SEIU Local 1984 (State Employees Association of NH)	Public		6,572
L01989	SEIU Local 1989 (ME Service Employees Association)	Public		6,277
L01990	SEIU Local 1990	Public		1,087
L01991	SEIU Local 1991	Health		4,283

Local No.	Local Union Name	Division 1	Division 2	Membership
L01996	SEIU Local 1996	Public		9,697
	(Sindicato Puertorriqueno de Trabajadores)			
L02001	SEIU Local 2001 (CT State Employees Association)	Public		8,433
L02005	SEIU United Healthcare Workers West	Health		97,664
L02007	SEIU Local 2007	Property		1,177
L02008	SEIU Local 2008 (State Employees Association of NC)	Public		45,766
L02015	SEIU Local 2015	Health		191,242
L02579	SEIU Local 2579 (CA State University Employees Union)	Public		11,695
L04053	NYS Public Employees Federation	Public		26,072
L05000	National Association of Government Employees	Public		42,000
LFPSU	SEIU Florida Public Services Union	Public		5,449
LHCII	SEIU Healthcare IL IN MO KS	Health	Public	59,030
LHCWI	SEIU Healthcare Wisconsin	Health		2,334
LMIHU	SEIU Healthcare Michigan	Health		6,402
LTEXAS	SEIU Texas	Health	Public	2,418
LUSWW	SEIU United Service Workers-West	Property		44,194
LWESTCA	SEIU West.ca	Canada		12,748
LWU-50	Local 50, Workers United	Property		6,080
LWU-CMW	Chicago and Midwest Regional Joint Board,	Property		12,546
	Workers United			
LWU-LDFS	Laundry, Distribution and Food Service Joint Board,	Property		7,676
	Workers United			
LWU-MATL	Mid-Atlantic Regional Joint Board, Workers United	Property		4,351
LWU-NYM	New York Metropolitan Area Joint Board, Workers United	Property		481
LWU-NYNJ	New York New Jersey Regional Joint Board,	Property		5,580
	Workers United			
LWU-ONT	Workers United Canada Council	Canada	Property	9,895
LWU-PA	Pennsylvania Joint Board, Workers United	Property		4,588
LWU-PHILA	Philadelphia Joint Board, Workers United	Property		2,192
LWU-RR	Rochester Regional Joint Board, Workers United	Property		3,076
LWU-SOUTH	Southern Regional Joint Board, Workers United	Property		6,699
LWU-SW	Southwest Regional Joint Board, Workers United	Property		1,323
LWU-WEST	Western States Regional Joint Board, Workers United	Property		7,681
Grand Total				1,901,936

CHARTERS ISSUED (2016-2020 CONVENTION)

Date	Local/Affiliate	Location
June 1, 2017	SEIU National Fast Food Workers Union	National

Mergers/Affiliations/Trans	fers (2016-2020 Convention)	
Date	Local/Affiliate	Location
June 15, 2016	SEIU Arizona Local 48 into	Arizona
	AFSCME Locals 449 and 2960	
October 31, 2017	Affiliation/merger of independent	National
	organizing committees with/into	
	SEIU National Fast Food Workers Union:	
	Fast Food Workers Committee	
	Los Angeles Organizing Committee	
	Michigan Workers Organizing Committee	
	Mid-South Organizing Committee	
	Milwaukee Workers Organizing Committee	
	Southern Workers Organizing Committee	
	Western Workers Organizing Committee	
	Workers Organizing Committee of Chicago	
July 30, 2018	Unions des Travailleurs et Travailleuses	Quebec, Canada
	Industriels et de Service/Workers United	
	("UTIS") into SEIU Local 800	

TRUSTEESHIPS IN EFFECT (2016-2020 CONVENTION)

Local/Affiliate	Location	Date Imposed	Date Lifted
Local 535	California	February 29, 2008	September 1, 2019
			(Charter Dissolved)
CUHW, Local 4034,	California	June 2, 2015	
AFSCME/SEIU			
Local 73	Illinois	August 3, 2016	November 8, 2018
Healthcare Michigan	Michigan	February 14, 2017	December 4, 2019
Healthcare Nevada,	Nevada	April 28, 2017	March 22, 2019
Local 1107			

CHARTERS DISSOLVED (2016-2020 CONVENTION)

Date	Local/Affiliate	Location
September 1, 2019	535	California



Mary Kay Henry International President

Gerry Hudson International Secretary-Treasurer

Neal Bisno

Luisa Blue

Heather ConroyLeslie FraneValarie LongRocio SáenzExecutive Vice PresidentExecutive Vice PresidentExecutive Vice PresidentExecutive Vice President